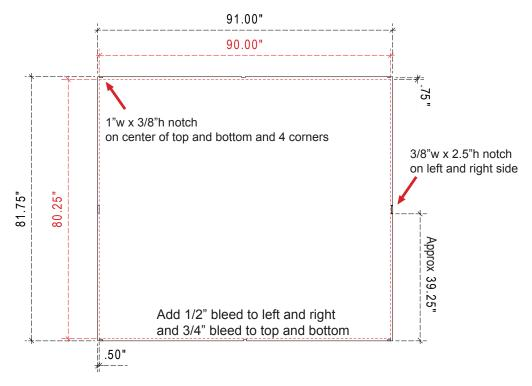


# Backwall Tension Fabric Graphic (Included)



**Finished Size:** 91"w x 81.75"h **Live Area:** 90"w x 80.25"h

Sew 1/2" hook Velcro into front perimeter

Court 1/0" hook Valore into front perimeter

**Product Name:** VK-1234

Process: Colossus 8-Color

Material: Poly Knit 9

**Effective Date:** 09/20/13





Single Sided: NO Double Sided: YES

## **Fabric Option**

Knit 9 Unprinted Twill

## **Print/Cut Size**

117" (w) X 38" (h) 116.5" (w) X 37.5" (h)

## **Final Size**

116" (w) X 19" (h) 115.5" (w) X 18.75" (h)

#### **Zipper Length**

115.5" 115.5"

# **Sewing Instructions:**

Zipper sewn across top. Seam sides using a 1/2" seam. Test hang on frame.

11F F"

DESIGNS

**Product Name:** VK-1234

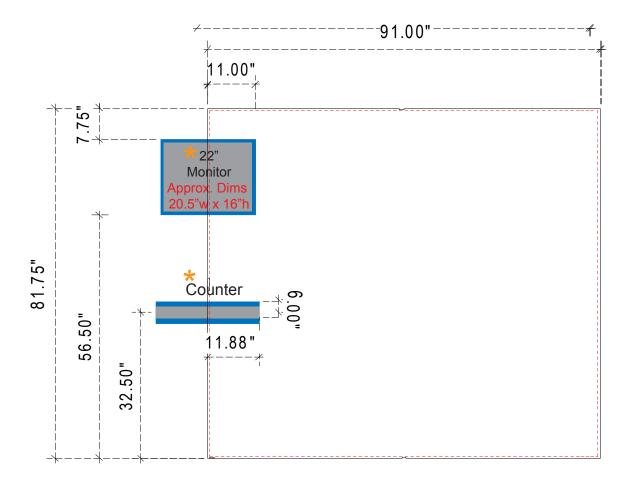
**Process:** See Below

Material: See Below

**Effective Date:** 09/20/13







**Blue Area** indicates 3/4" bleed area around the counter and the monitor

Monitors can be positioned on left or right side of 10ft unit.

Monitors can be positioned on left or

**NOTE:** When adding Monitors and Counters to the Sacagawea unit, portions of the graphic will be covered. Please design graphic layout according to suggested locations.

-See Header Graphic Dims for header locations.

**NOTE:** These dimensions are for graphic layout purposes. Graphic needs to be cut and test fitted to Sacagawea frame.

**Product Name:** VK-1234

Process: Colossus 8-Color

**Effective Date:** 09/20/13

Material: Poly Knit 9





**Product Name:** VK-1234

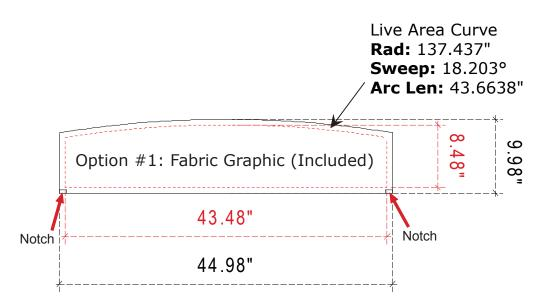
**Process:** Colossus 8-Color/

Direct Print

Material: 1/8" Sintra

**Effective Date:** 09/20/13

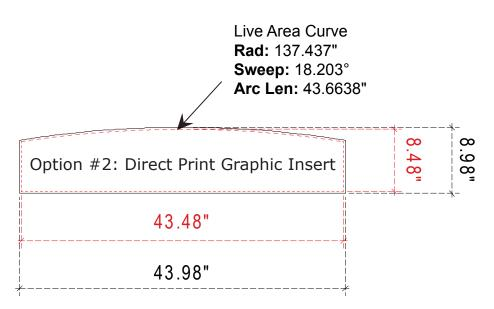
# Header Fabric Graphic



Finished Size: 44.98"w x 9.98"h Live Area: 43.48"w x 8.48"h

Add 3/4" bleed around perimeter Sew 1/2" Velcro into front perimeter

# 1/4" Direct Print Header Graphic



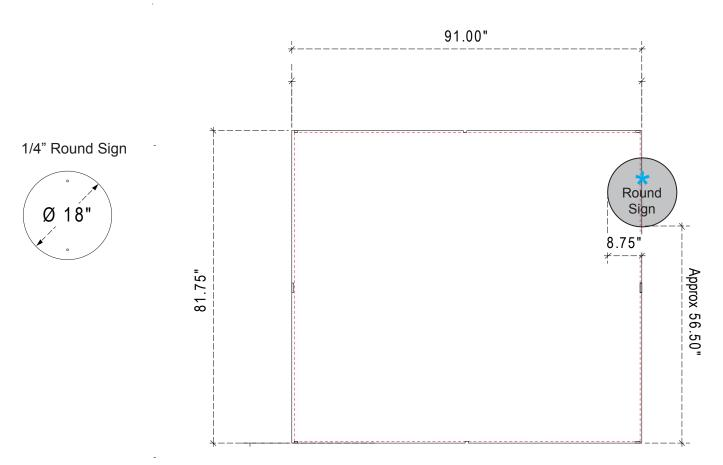
**Finished Size:** 43.98"w x 8.98"h **Live Area:** 43.48"w x 8.48"h

Add 1/4" bleed around perimeter









**NOTE:** When using headers with the Sacagawea unit a portion of the graphic will be covered. Please design graphic layout according to desired header shape and location.\*

**NOTE:** These dimensions are for graphic layout purposes. Graphic needs to be cut and test fitted to Sacagawea frame. **Process:** Direct Print

Material: 1/4" Sintra or Plex

**Effective Date:** 09/20/13





**Product Name:** VK-1234

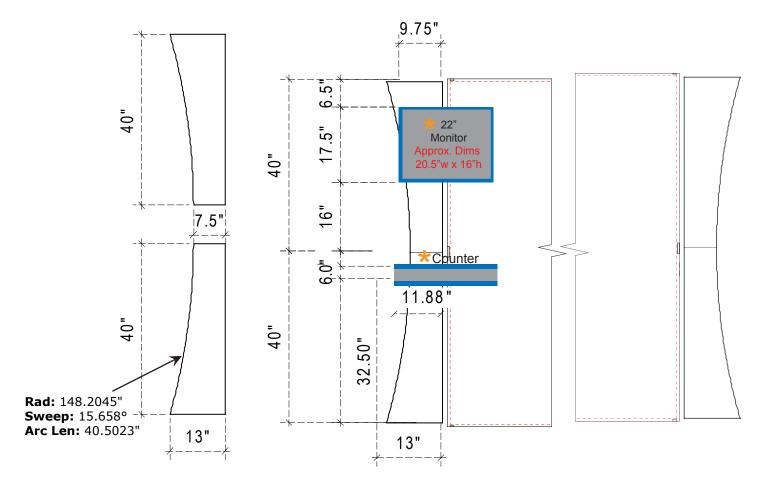
**Process:** Direct Print

Material: 1/8" Sintra or Plex

**Effective Date:** 09/20/13

# A small portion of your graphic(s) may be hidden by monitor and counter. Please use these diagrams to position your graphics correctly.

Convex Wing for P-Series 20' Unit includes (2) Bottom Panels and (2) Upper Panels



**NOTE:** These dimensions are for graphic layout purposes. Graphic needs to be cut and test fitted to Sacagawea frame.

